### RICHMOND CENTRE FOR DISABILITY ANNUAL REPORT

Presented at the Annual General Meeting November 19, 2019

The Richmond Centre for Disability (RCD) is participant-directed, disability-led and communitybased agency that provides direct service to the entire community on disability issues. It works to support persons with disabilities for self-advocacy and empowerment by:

- > Designing and facilitating empowerment process
- Building capacity for staff, volunteers and participants to engage with community
- Managing an array of services through an Independent Living lens

2018-2019



**TOTAL 37,988 people received services** at RCD from April 2018 to March 2019



### Services breakdown by area: (Compared with 2018 Data)

- Skills Development 19%
- Community Engagement 15%
- Specialized Projects & Events 9%
- Parking Permits Program 9%
- Peer Support Groups 5%

### **Head Count Increases:**

- 1,750 General Members
- Chinese Support Group 381 Members
- 11 Board Members
- 143 Active Volunteers





# RICHMOND CENTRE FOR DISABILITY OUTCOMES – SERVICE DATA

Average Weekly Attendance	2018	2017	2016	2015	2014
Creative Arts	16	16	16	16	16
Culture & Interest Club	-	10	15	12	10
Games Club	18	12	12	10	8
Friday Frenzy	-	-	16	16	16
FUNdamental Exercise	12	12	15	16	15
Karaoke & Craft Happy Hours	15	8	-	-	-
Knitting Club	6	10	10	6	-
Martial Arts Class	12	10	9	8	8
Mom's Dance Class	-	-	12	12	10
Mom's Fitness	12	12	12	12	10
Open Gym	-	12	8	12	15
Relaxation Retreat	12	12	12	10	6
Singing Club	45	36	28	25	25
Table Tennis & Classes	16	15	6	7	6
Walking & Wheeling Club	8	12	12	10	12
TOTAL	172	177	183	172	157



## RICHMOND CENTRE FOR DISABILITY AT WORK – ACTIVITY SUMMARY

Distributed 7 editions of newsletters to 3,832 recipients

Over 1.9 million page hits on RCD website



Present in 24 community events & public speaking, & 74 community meetings

Over 33,610 headcount participation in centre-based activities

Issued 2,578
Accessible
Parking Permits

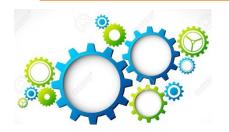
Offered 30 different recreational activities

Over 82,000 page hits on Access Richmond website

Delivered 107
English Classes
and 193 Computer
Classes

Twitter has 637 followers & posted 3,073 tweets, & over 1,200 Likes

Face Book generated 882 Likes of the RCD page with highest weekly reach of over 8,000 people





Participants

2014

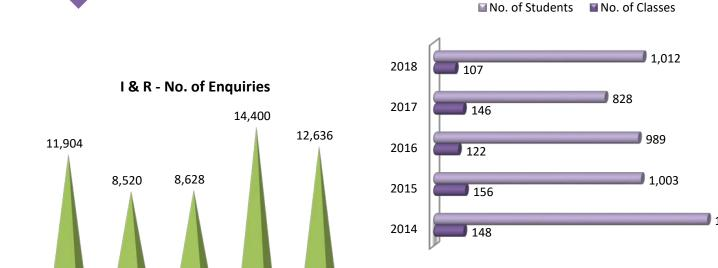
2015

2016

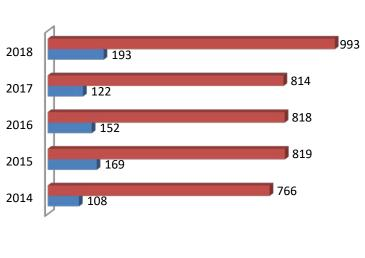
2017

2018

 In everything we do, we try to improve our understanding of the preferences and ambitions of people with disabilities, acting on their feedback to shape the services and support we provide. We are committed to understanding and capturing their individual aspirations and choices.



#### **Public Education Series** ■ No. of Sessions Offered ■ No. of Topics ■ No. of Attendees 327 178 170 149 146 <sup>35</sup>19 29<sub>22</sub> 28 21 <sup>24</sup> 15 21 14 2014 2015 2016 2017 2018



**Computer Training** 

■ No. of Students ■ No. of Classes

**English Course** 

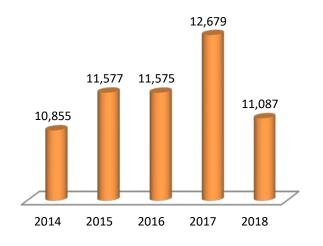


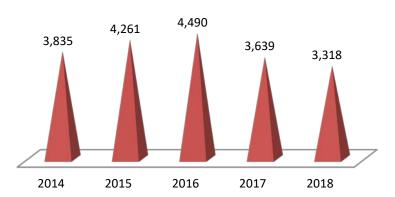


 Our strategic outcomes are supported by milestones, indicating what we plan to achieve each year, and to measure progress towards the outcomes. We believe that achieving these strategic outcomes will help towards making our mission a reality for the people we serve.

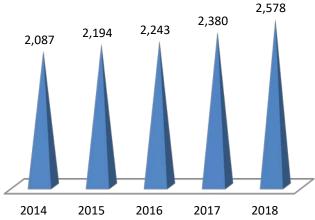
I & R - No. Of Service Hours

No. of Volunteer Hours Contributed

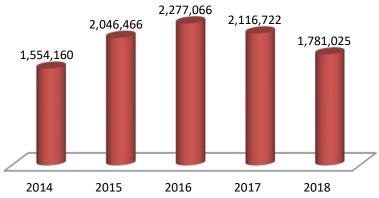




#### No. of Parking Permits Issued



**RCD Web Site Annual Page Hits** 





## RICHMOND CENTRE FOR DISABILITY AT WORK - EVENTS & FUNDRAISING

2018 Canadian Open Wheelchair Curling Bonspiel





**Fundraising Gala 2019** 



Bonspiel Fundraising Concert



**Grand Opening 2019** 





**Invisible Disability Awareness Forum** 



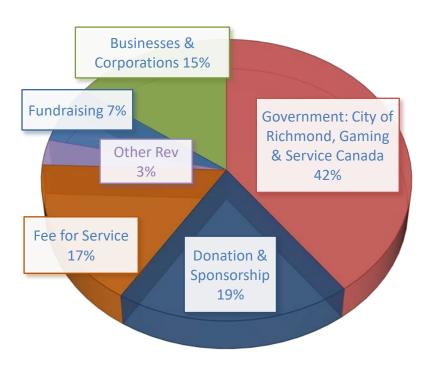


**Super Cyber Project Launch** 



# RICHMOND CENTRE FOR DISABILITY FINANCIAL SUMMARY

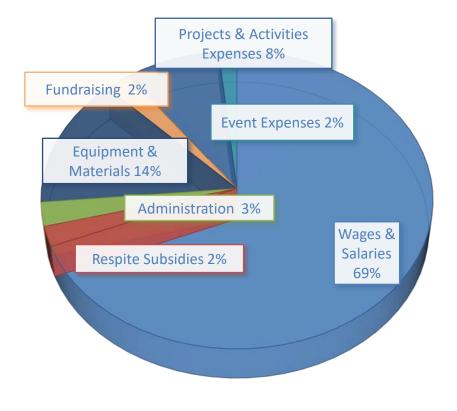




Revenues: \$688,042

Expenditures: \$618,735

Revenues were over Expenditures by \$69,307. Taken into consideration of an Amortization of \$34,874, the excess has been reduced to \$34,433; thereby Fund Balance at end of the fiscal year was \$361,397.





## RICHMOND CENTRE FOR DISABILITY LEADERSHIP

### Board of Directors (2018-2019)

- Alan Hill (Chair)
- George Pope (Vice Chair)
- Samantha Siu (Secretary)
- Emerald Shih (Treasurer)
- Mark Bukata
- Romilda Ang
- Sarah Ho
- Shirley Liang
- Tom Parker
- Vince Miele
- Councillor Alexa Loo (City of Richmond Council Liaison)
- Melanie Burner (City of Richmond Staff Liaison)

#### **Our Mission**

The mission of RCD is to empower people with disabilities to participate in the community to the level of their desires and abilities by providing information, resources, support and by increasing community awareness and accessibility.

#### **Our Visions**

The RCD is a consumer centred organization committed to enabling all people with disabilities in making informed choices, creating opportunities, meeting their goals and reaching their full potential.

We offer an empowering, friendly environment where we work to provide quality services that lead to inclusion for people with disabilities and greater public awareness.

We strive to achieve our mission by being financially sustainable with secured corporate and government funding, revenue generating programs and proactive fundraising efforts.

#### **Our Value**

### IL Philosophy –

Committed to deliver services to persons with disabilities that reflects dignity, diversity, knowledge, self-determination.

Richmond Centre for Disability

842-5300 No. 3 Road, Lansdowne Centre, Richmond, BC V6X 2X9

604-232-2404 www.rcdrichmond.org rcd@rcdrichmond.org

